



CLOSED TERRACE WINTERGARDEN

ABOUT
SKETCH
PROFILES
ACCESSORY

www.skylinegls.co.uk +44 7477 171515



ENCLOSED TERRACES OFFER THE IDEAL SOLUTION FOR THOSE WHO WANT TO ENJOY THEIR OUTDOOR SPACES FOR LONGER, PROTECTING THE INTERIOR FROM ADVERSE WEATHER CONDITIONS. THEY COMBINE FUNCTIONALITY WITH BEAUTY, ALLOWING ACCESS TO NATURAL LIGHT AND OUTDOOR LANDSCAPES THROUGHOUT THE YEAR.

WINTERGARDEN TERRACES ARE CAREFULLY DESIGNED AND ASSEMBLED TO ADD AN AESTHETIC TOUCH TO ANY SPACE, INTEGRATING HARMONIOUSLY INTO THE ARCHITECTURAL DESIGN OF THE PROPERTY. BY COMBINING FUNCTIONALITY WITH STYLE, WINTER GARDENS TRANSFORM OUTDOOR SPACES INTO WELCOMING RETREATS, USABLE IN ANY SEASON.



www.skylinegls.co.uk





THE COLOR OF YOUR CHOICE, ACCORDING TO THE RAL COLOR STANDARD.



IT IS EXTREMELY RESISTANT TO EXTREME WEATHER CONDITIONS. RAIN AND WIND.



MATERIALS // 6063 T5 ALUMINUM, STAINLESS STEEL AND DERLIN.

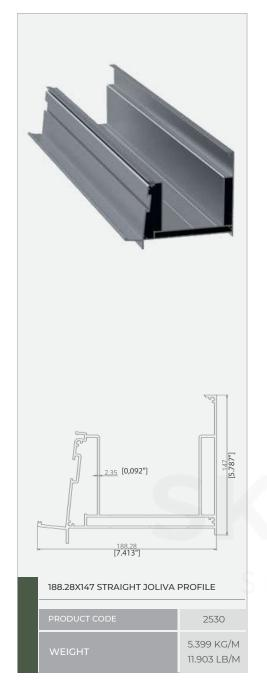
Aluminum Wintergarden terraces are usually covered with glass walls and roofs, allowing natural light to enter the interior and creating an open and welcoming atmosphere.

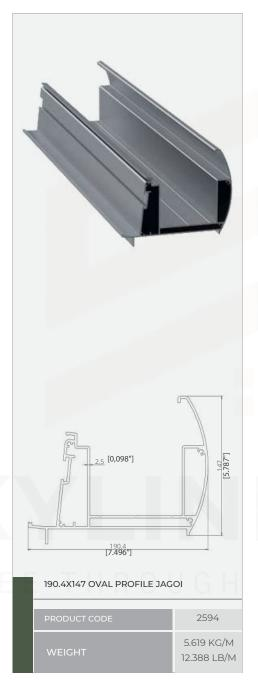
These structures are typically equipped with heating systems, which ensure a comfortable temperature is maintained even in cold weather conditions. Cooling systems can also be integrated to control high temperatures in the summer months, providing a pleasant climate all year round.

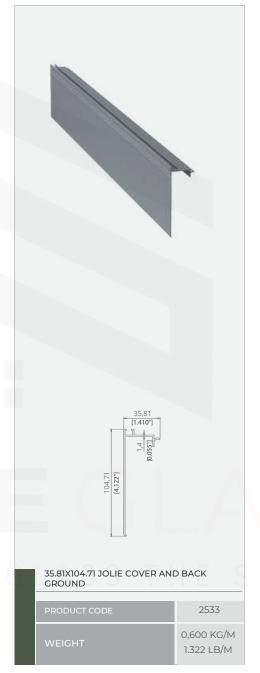
THEY REPRESENT A PERFECT COMBINATION OF AESTHETICS, FUNCTIONALITY AND COMFORT, ADAPTED FOR USE IN ANY SEASON.




SYSTEM PROFILES

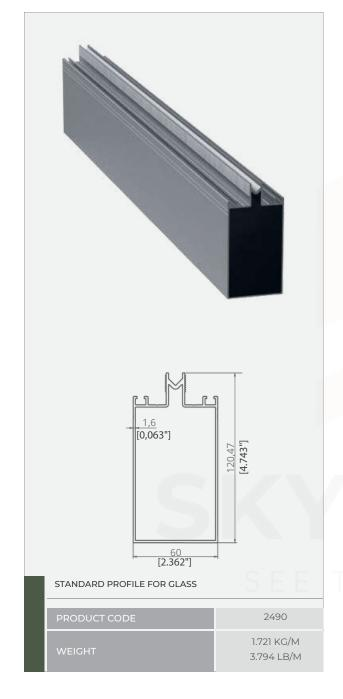









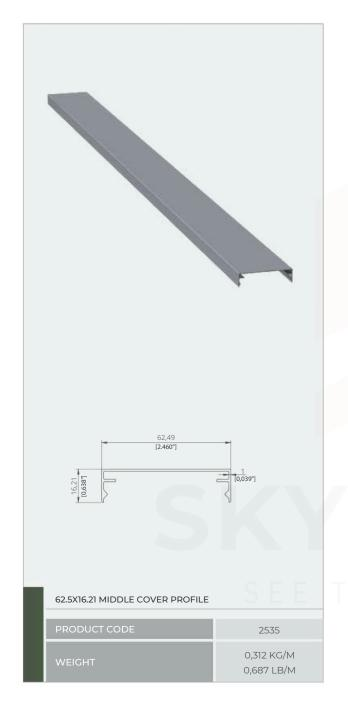
SYSTEM PROFILES

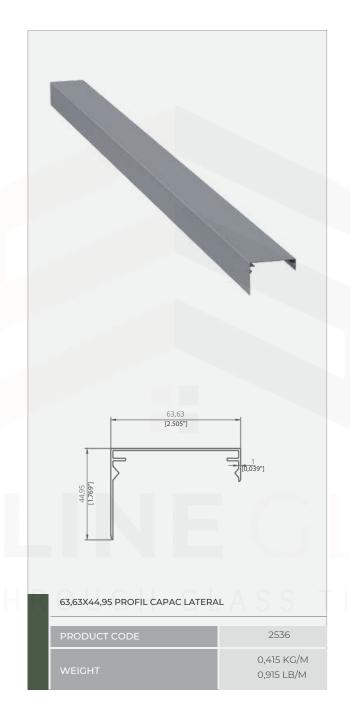






SYSTEM PROFILES

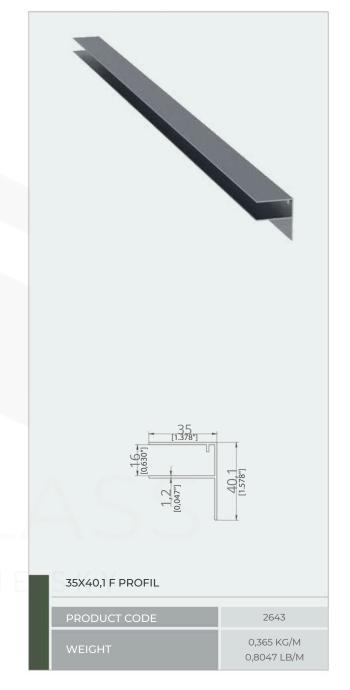







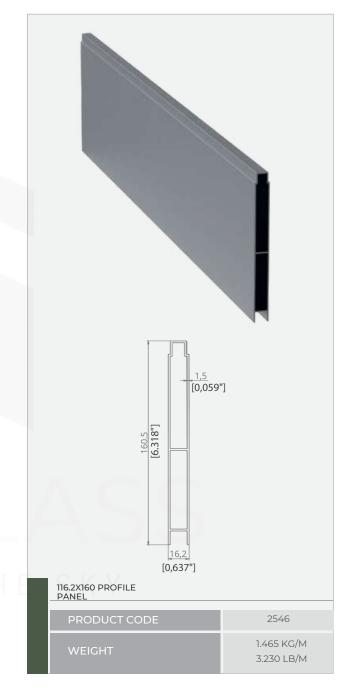














ACCESSORY

CLOSED TERRACE

WINTERGARDEN



FLAT GUTTER COVER (2530)

MIC -25

MIC -28



COVER REAR HANGER (2532)



PRG-84

FEET 110X145 (2111)



SUPPORT (2530,2594,2532)

MIC -33









SEE THROUGH GLASS THE SKY



